# Perpetual Investment Funds

# PERPETUAL HIGH GRADE FLOATING RATE FUND - CLASS R



# February 2025

#### **FUND FACTS**

**Investment objective:** Aims to provide investors with regular income by investing in deposits, money market and fixed income securities, and outperform the Bloomberg AusBond Bank Bill Index on an ongoing basis before fees and taxes.

Benchmark: Bloomberg AusBond Bank Bill Index

Inception date: March 2011

Size of fund: \$186.2 million as at 31 December 2024

**APIR**: PER0562AU **Mgmt Fee**: 0.30% pa\*

Benchmark Yield: 4.099% as at 28 February 2025 Suggested minimum investment period: One year or longer

# **FUND BENEFITS**

Provides investors with the potential for regular income, above cash returns and lower volatility than other income strategies through an actively managed and liquid investment.

#### **FUND RISKS**

All investments carry risk and different strategies may carry different levels of risk. The relevant product disclosure statement or offer document for a fund should be considered before deciding whether to acquire or hold units in that fund. Your financial adviser can assist you in determining whether a fund is suited to your financial needs.

# TOTAL RETURNS % (AFTER FEES) AS AT 28 February 2025

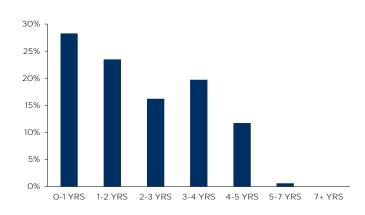
	1 MTH	3 MTHS	6 MTHS	1 YR	2 YRS PA	3 YRS PA	5 YRS PA	7 YRS PA	INCEPT PA
Perpetual High Grade Floating Rate Fund - Class R	0.46	1.38	2.89	6.07	6.03	4.67	3.26	3.08	3.65
Bloomberg AusBond Bank Bill Index	0.34	1.10	2.21	4.48	4.29	3.44	2.10	1.97	2.42

Please note: Performance for Perpetual's complete list of investment funds is available on www.perpetual.com.au. Past performance is not indicative of future performance.

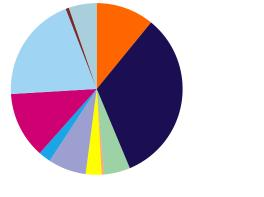
# POINTS OF INTEREST

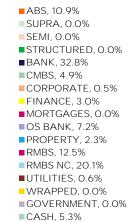
- •Volatility persists on US trade policy, slowing growth;
- $\bullet \texttt{RBA lowers cash rate, next move is data dependant;}$
- •Domestic spreads trade in a tight range;
- •Diverse primary market activity meets strong demand;
- •The credit outlook is marginally negative.

## MATURITY PROFILE



## PORTFOLIO SECTORS





### PORTFOLIO COMPOSITION

	BREAKDOWN
Senior Debt	81.79%
Subordinated Debt	18.21%
Hybrid Debt	0.00%
Running Yield <sup>#</sup>	5.21%
Portfolio Weighted Average Life	2.14 yrs
Modified Duration	0.08
No. Securities	133

<sup>\*</sup> Information on Management Costs (including estimated indirect costs) is set out in the Fund's PDS.

#### MARKET COMMENTARY

In February, global markets softened, driven by concerns over a mix of weakening US economic data and stubborn inflation. Uncertainties surrounding U.S. tariff, tax, and immigration policies further fuelled market volatility. While US and Australian markets fell, European and Chinese equities rallied, benefitting from better than expected earnings and technology advancement respectively.

Global bond yields rallied through the second half of the month. US yields rallied strongly, with markets appearing to shake off anticipation of elevated February inflation data, instead rallying on weaker US sentiment and softening growth. Australian bond yields rallied reflecting both falling US yields, softening global economic data and the commencement of the RBA's monetary easing. The RBA lowered the cash rate by 25 basis points to 4.10% in February. The RBA's next move will be data dependent with the governor noting that the market is too confident in pricing further rate cuts.

Australian credit markets saw mixed performance in February contracting through the start of the month before expanding as with physical spreads tightening marginally while the Australian iTraxx CDS index widened slightly. Domestic spreads tightened benefitted from strong demand for primary issuance. Spreads on non-financial corporates alongside consumer finance, insurance, and real estate investment trust sectors narrowed while trading in a tight range.

Primary markets in February were diversified by sector with corporates, financials, securitisations and government adjacent sectors all seeing new deals come to market. ANZ raised \$4.5B across 3- and 5-year tranches in senior unsured deal. Domestic subsidiaries of offshore banks were also active with DBS (\$1.5B), Mizuho Bank (\$550M) and Rabobank (\$2B) tapping the market. The non-financial corporate space saw new deals from Ausnet service Holdings (\$950M), NBN Co (\$750M) and QPH Finance – Port of Brisbane (\$500M).

#### PORTFOLIO COMMENTARY

Income return remains the key contributing factor to outperformance. The Fund's yield premium above benchmark remains primarily attributable to allocation to domestic banks and RMBS. The portfolio running yield at month end was 5.2%, with the average credit spread measured at 0.9%.

Credit spread dynamics were constructive over the month. Spreads tightened over the first two weeks of February before retracing. Allocation to domestic banks remained the most substantial contributor to credit spread performance with a small number of longer dated subordinated bank bonds performing well. The Manager is comfortable with the of credit risk in the portfolio and the Fund's relatively short spread duration continues to contribute to the defensive posture.

Sector and risk allocations were broadly maintained over the month. The Manager elected to take part in a small number of new senior unsecured bank deals.

The outlook for credit turned marginally negative in the early days of March. The Fund remains defensively positioned, retaining the capacity to take advantage of relative value opportunities should the outlook improve.

#### **OUTLOOK**

The credit outlook softened from a mild positive reading to slight negative in the first week of March.

Valuation indicators are marginally negative. While US high yield spreads moderated over the month, AU swap spreads remain very tight. The issuance pipeline saw a tick up in opportunistic issuers looking to take advantage of strong primary demand and relatively tight spreads on new issues which weighs on the outlook.

The growth outlook is finely balanced. Macroeconomic indicators remain marginally negative reflecting softening data and rising uncertainty around the path of US trade policy. The ratio of upgrades to downgrades remains supportive however the macroeconomic growth indicators remain slightly challenging.

Supply and demand indicators improved to neutral over the month. A heavy pipeline of new deals weighs on the outlook although thus far market demand has been resilient.

Technical indicators worsened across the board during February with US credit spreads, equity markets and equity market volatility indicators all declining. Cash levels among real money accounts have settled while intermediary positioning is supportive with street inventory remaining light.

This publication has been prepared by Perpetual Investment Management Limited (PIML) ABN 18 000 866 535, AFSL No 234426. It is general information only and is not intended to provide you with financial advice or take into account your objectives, financial situation or needs. You should consider, with a financial adviser, whether the information is suitable for your circumstances. To the extent permitted by law, no liability is accepted for any loss or damage as a result of any reliance on this information. The PDS for the relevant fund, issued by PIML, should be considered before deciding whether to acquire or hold units in that fund. The PDS and Target Market Determination can be obtained by calling 1800 022 033 or visiting our website www.perpetual.com.au. No company in the Perpetual Group (Perpetual Group means Perpetual Trustees Australia Limited ABN 86 000 431 827 and its subsidiaries) guarantees the performance of any fund or the return of any investor's capital.

Total return shown for the fund(s) have been calculated using exit prices after taking into account all of Perpetual's ongoing fees and assuming reinvestment of distributions. No allowance has been made for entry or exit fees or taxation (except in the case of superannuation funds, as applicable).

Past performance is not indicative of future performance.



Adviser Services 1800 062 725 Investor Services 1800 022 033 Email investments@perpetual.com.au www.perpetual.com.au

